Development and Evaluation of an Algorithm to Automatically Extract Delivery Episodes from Electronic Health Records

Silvia P. Canelón, PhD¹, Heather H. Burris, MD, MPH², Lisa D. Levine, MD, MSCE³, Mary Regina Boland, MA, MPhil, PhD, FAMIA¹,⁴-5



¹Department of Biostatistics, Epidemiology, and Informatics, University of Pennsylvania, Philadelphia, PA

²Department of Pediatrics, University of Pennsylvania Perelman School of Medicine, Philadelphia, PA

³Maternal and Child Health Research Center, Department of Obstetrics and Gynecology,

University of Pennsylvania Perelman School of Medicine, Philadelphia, PA

⁴Institute for Biomedical Informatics, University of Pennsylvania, Philadelphia, PA

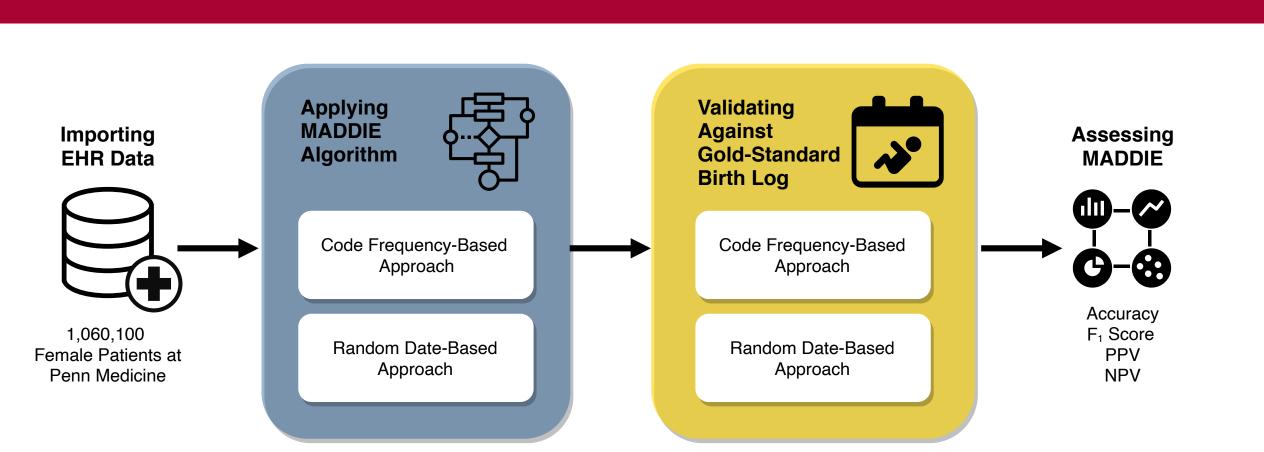
⁵Department of Biomedical and Health Informatics, Children's Hospital of Philadelphia

BIOSTATISTICS
EPIDEMICLOGY &
INFORMATICS

MOTIVATION

- Electronic health records (EHR) contain rich information on a patient's medical history that can be used to extract pregnancy-specific details, enabling the study of health outcomes with greater granularity at the pregnancy-level rather than solely at the patient-level.
- Existing algorithms extract delivery episodes and dates from these databases using billing codes and have had to rely on **limited manual** chart review for validation.¹⁻⁴
- This study describes an algorithm designed to extract these details and validated against an independent gold-standard birth log.⁵

OVERVIEW



We developed an algorithm called **MADDIE**: Method to Acquire **D**elivery **D**ate Information from **E**lectronic Health Records that infers patient delivery dates and delivery-specific details with high accuracy.

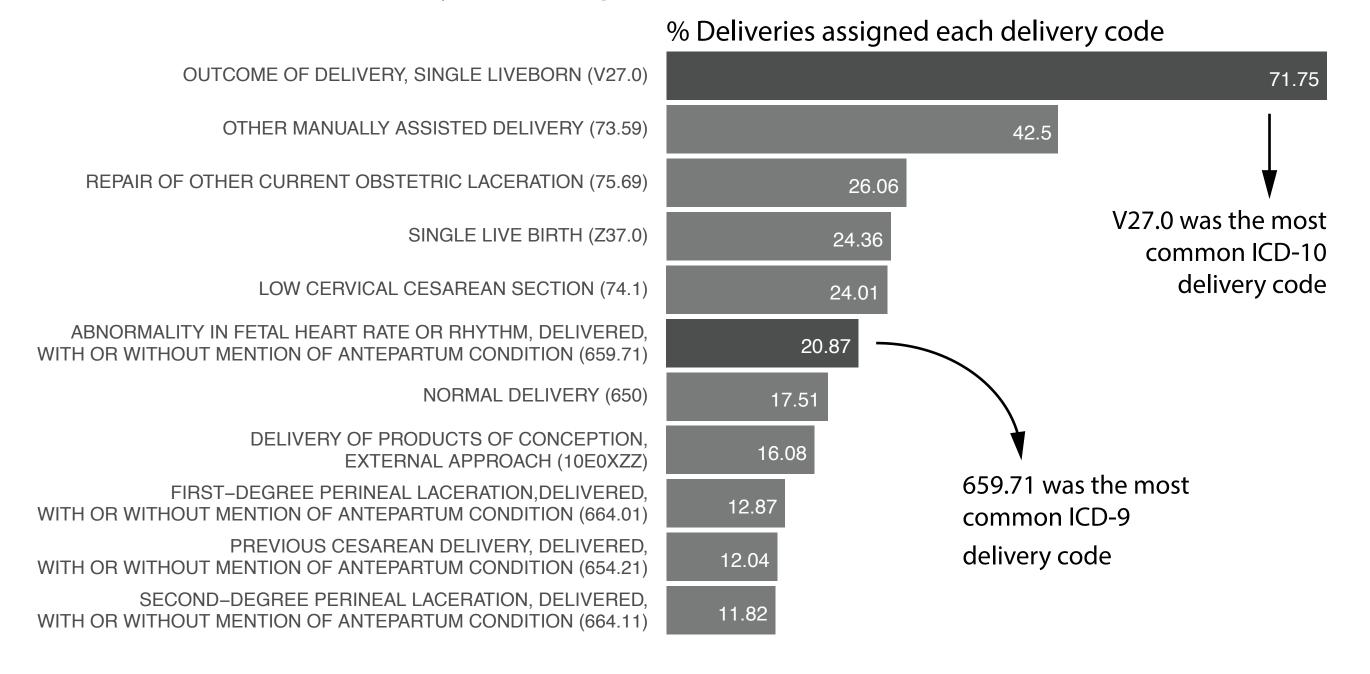
SUMMARY

- MADDIE used EHR encounter dates assigned a delivery code, the frequency of code usage, and the time differential between code assignments, to detect distinct deliveries from 1,060,100 female patients with visits to the Penn Medicine health system (2010-2017).
- MADDIE identified 50,560 patients with 63,334 distinct deliveries.
- MADDIE was found to be **98.6% accurate** (**F**₁-score **92.1%**) when compared to the gold-standard birth log. The patient delivery date was on average **0.68 days earlier** than the true delivery date for patients with only **one delivery** (±1.43 days) and **0.52 days earlier** for patients with **more than one delivery episode** (± 1.11) days).

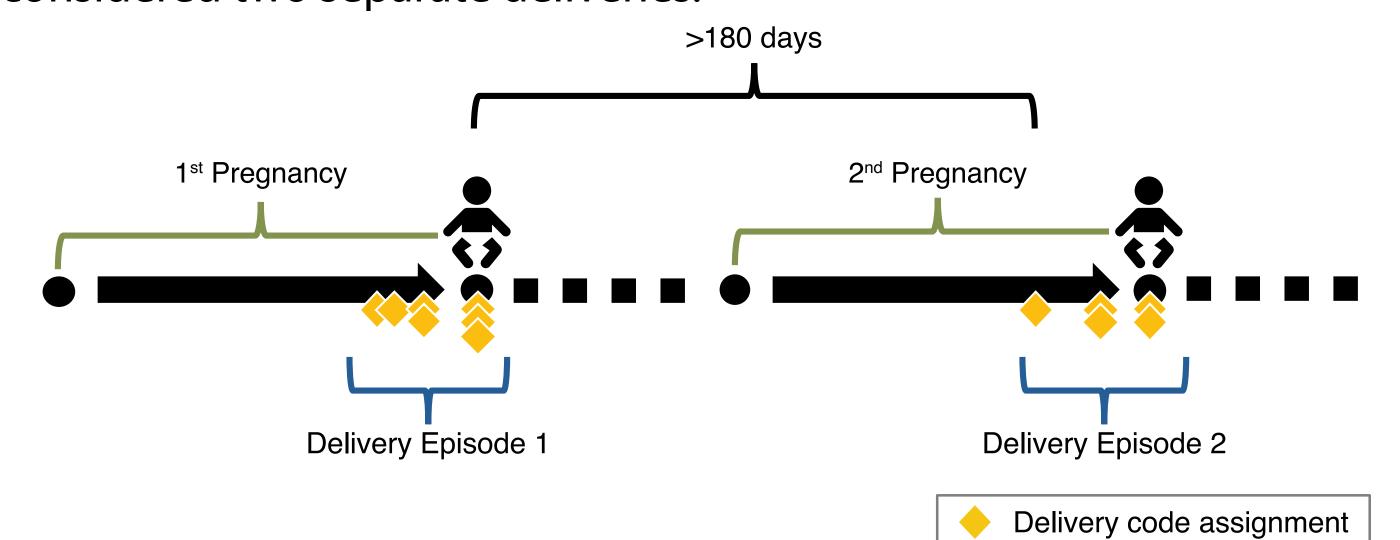
MADDIE: METHOD TO ACQUIRE DELIVERY DATE INFORMATION FROM ELECTRONIC HEALTH RECORDS

STEP 1. ICD version 9 (ICD-9) and version 10 (ICD-10) codes to identify 50,560 patients with delivery diagnoses or delivery procedures during any inpatient or outpatient clinic visit to Penn Medicine 2010-2017.

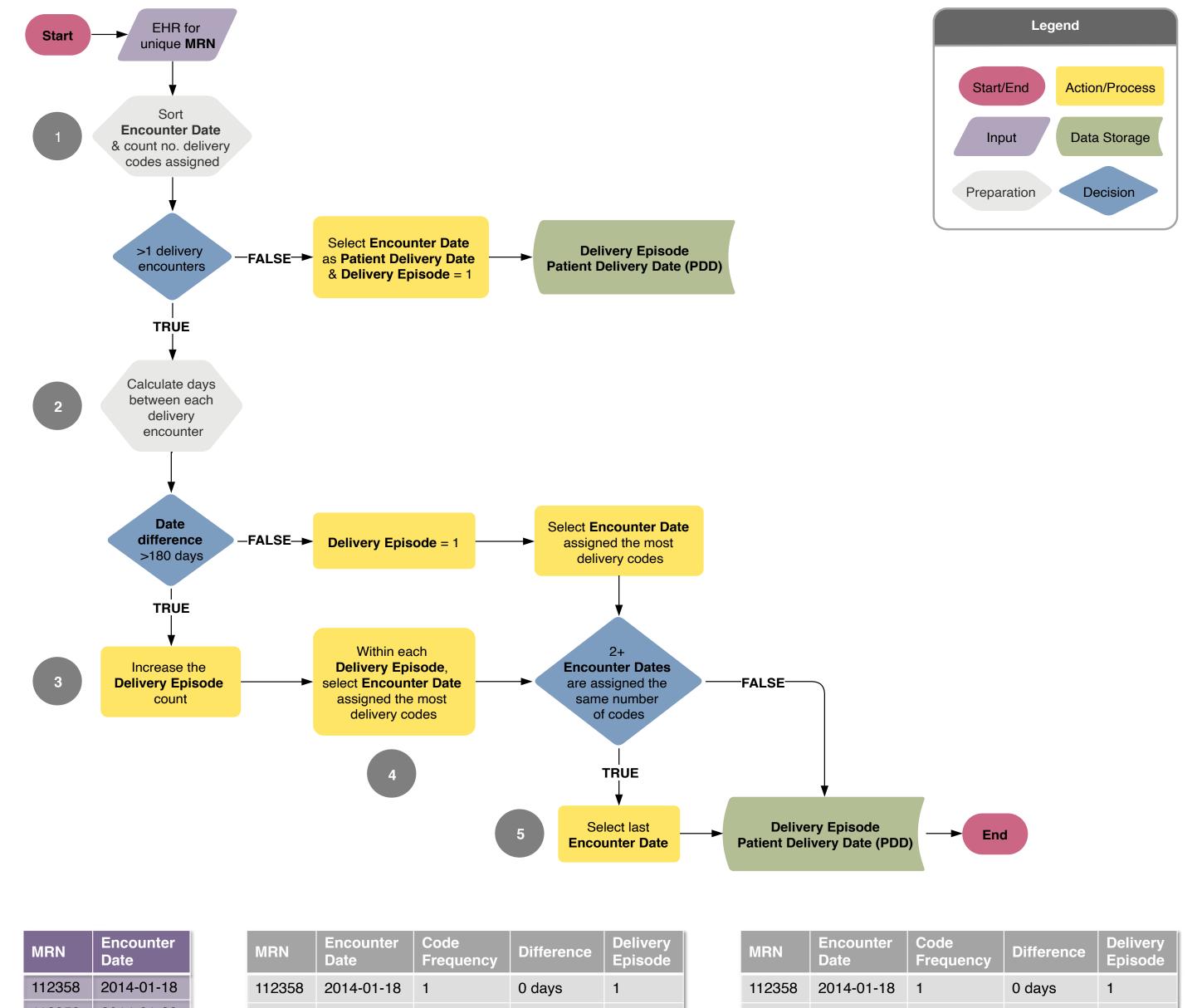
The most common ICD delivery codes assigned across all deliveries

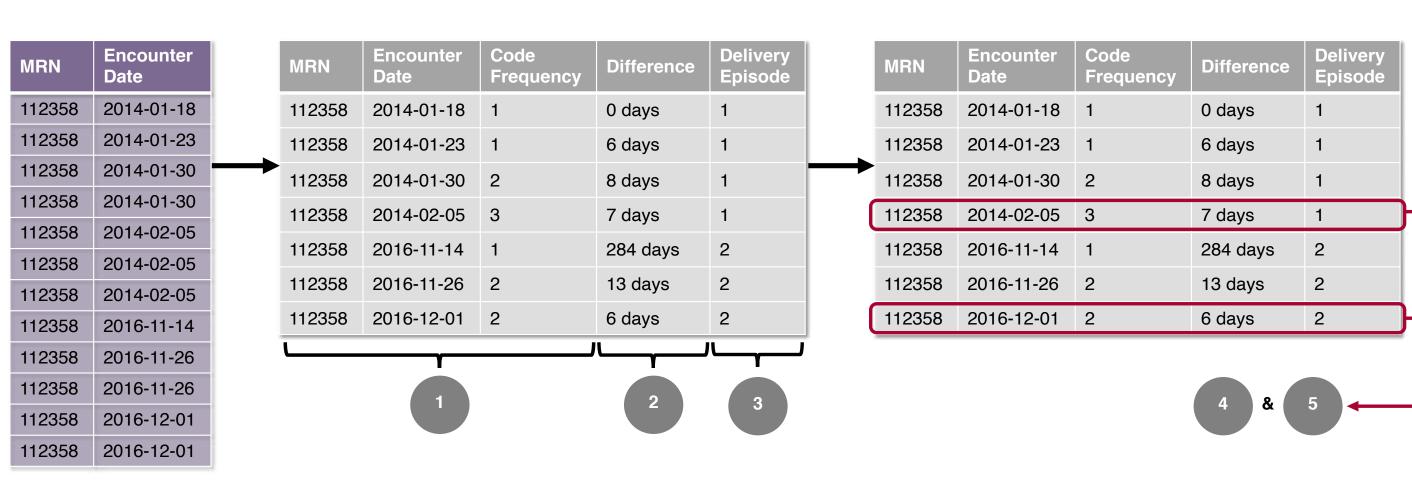


STEP 2. In cases where the patient had a delivery code assigned only during one encounter, the encounter date became the delivery date. In more complex cases, where patients had a delivery code assigned on more than one date, those dates were grouped into a "delivery episode". Delivery code groupings with >180 days between them were considered two separate deliveries.



STEP 3. For each delivery episode, MADDIE computed the frequency of code usage and assumed the date assigned the most delivery codes was likely to be the delivery date. If two or more encounter dates had the same frequency of delivery codes, the last encounter date as selected as the patient delivery date (see validation and assessment).





Penn Medicine Population

MADDIE VALIDATION & ASSESSMENT

MADDIE-Derived Cohort

Validation against the gold-standard. MADDIE was validated against gold-standard birth log records available for only a subset of deliveries (25,676 patients). These records were

Deliveries (%) **Total population** 28427 (100) 29.5 ± 6.1 Age (years), average 28.3 ± 6.2 Race/Ethnicity^a 19004 (66.85) Black or African American 5301 (18.65) 1812 (6.6) 1312 (4.6) Other/Not Availableb 1044 (3.7) 34 (0.1) Native Hawaiian or other Pacific Islander 27 (0.1) 14 (0.1) 17 (0.1) American Indian or Alaskan Native ^aRace/ethnicity descriptions are "non-Hispanic" tunless otherwise indicated ^bOther includes race description categories Other, Mixed, and Unknown Not Available refers to refers to Birth Log records without a linked encounter record.

independently kept by the Hospital of the University of Pennsylvania.

Validation Populations

Performance in detecting patients within the birth log. To assess the overall performance of the MADDIE algorithm, we assessed its ability to accurately detect patients with deliveries occurring at the Hospital of the University of Pennsylvania (HUP).

Gold-Standard Birth Log

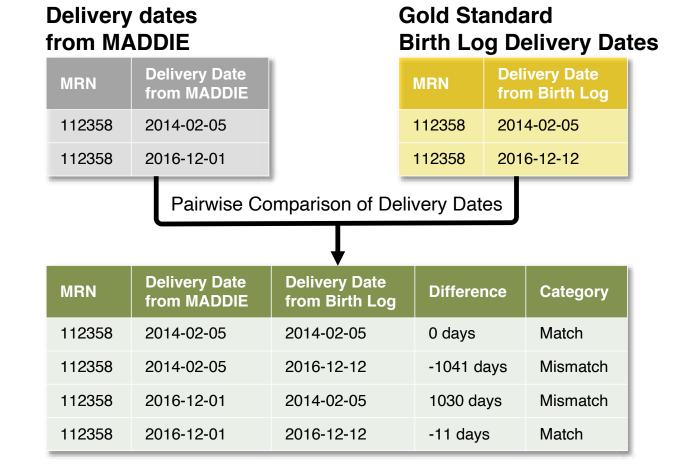
		Delivery Positive	Delivery Negative		
MADDIE	Delivery Positive	True Positive	False Positive	Positive Predictive Value	Accuracy
		23,001	270	98.8% (Total: 23,271)	98.5%
	Delivery Negative	False Negative	True Negative	Negative Predictive Value	F ₁ Score
		2,675	176,896	98.5% (Total: 179,571)	92.1%
		Sensitivity	Specificity	Total Population	
		89.6% (Total: 25,676)	99.8% (Total: 177,166)	202,842 female patients at HUP	

CONCLUSIONS

MADDIE is the first algorithm to successfully infer patient delivery date information using only structured delivery codes and identify multiple deliveries per patient. It is also the first to validate the accuracy of the patient delivery date using an external goldstandard of known delivery dates as opposed to manual chart review of a sample.

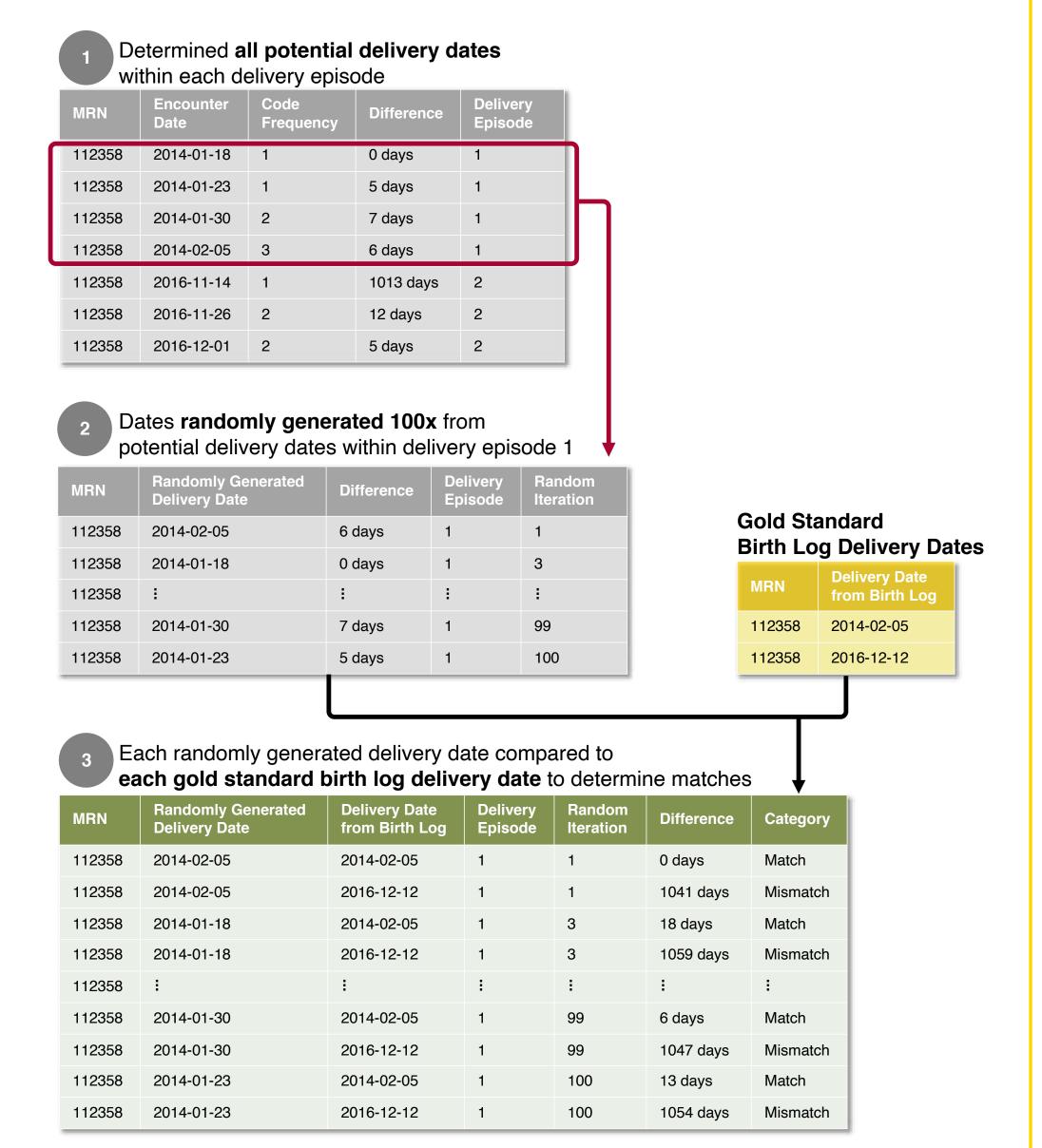
The MADDIE algorithm facilitates population-based studies of pregnant patients that are commonly underrepresented in clinical research. It allows for greater granularity in studying pregnancy episode-specific as well as delivery-specific associations using EHR data because it has the ability to distinguish patients having several distinct deliveries in the same EHR or clinical records system.

To select delivery dates within delivery episodes, MADDIE assumed the date assigned the most delivery codes was likely to be the delivery date. This **code frequency-based approach** was compared with a random date-based approach and was found to be more accurate in inferring delivery dates when compared to the gold-standard birth log.



Code frequency-based approach.
For each patient (MRN), the
differences between the algorithmselected delivery dates and all
potential birth log delivery dates
were calculated. Dates with a
difference ≤ 30 days were considered
"matches". Agreement between
MADDIE and the birth log was 99.9%
for cases with just one delivery and
98.5% for more than one delivery.

Random datebased approach. Randomly selected an encounter date within each delivery episode rather than make use of a heuristic (i.e. code frequency). Agreement between MADDIE and the birth log using this approach was 99.5% for one delivery and 98.0% for two or more delivery cases.



Differences between randomly generated delivery date and matched

birth log delivery date averaged across 100 random iterations

identified 50,560 patients with 63,334 distinct deliveries. Along with age at the time of delivery, and the delivery date, MADDIE augments the EHR with delivery-specific details like the delivery number.

Total population	Patients (%)	Deliveries (%)				
Total population	50560 (100)	63334 (100)				
Age, years ^a						
< 18	1104 (2.2)	1129 (1.8)				
18-24	11062 (21.9)	12670 (20.0)				
25-34	28947 (57.25)	34139 (53.9)				
35-44	13296 (26.3)	15079 (23.8)				
45+	307 (0.6)	317 (0.5)				
Average: 29.5 ±6.1						
Race/Ethnicity ^a						
Black or African American	23777 (47.1)	29965 (47.3)				
White	17034 (33.7)	21443 (33.9)				
Asian	4031 (8.0)	4985 (7.9)				
Other/Not Available ^b	3305 (6.5)	4073 (6.4)				
Hispanic	2509 (5.0)	2993 (4.7)				
Native Hawaiian or other Pacific Islander	75 (0.1)	94 (0.1)				
American Indian or Alaskan Native	61 (0.1)	81 (0.1)				
^a Patient counts reflect the number of unique patients in each age bracket at the time of their delivery encounter. Patients with multiple deliveries are counted multiple times. ^b Race/ethnicity descriptions are "non-Hispanic" unless otherwise indicated. ^c Other includes race description categories Other, Mixed, and Unknown.						

MADDIE-Derived Cohort

REFERENCES

- 1. Manson, JM et al. Am J Epidemiol. 2001;154:180–7.
- 2. Hornbrook MC, et al. Health Serv Res. 2007;42:908–27.
- Naleway AL et al. Vaccine. 2013;31:2898–903.
 Matcho A et al. PLoS One. 2018;13:e0192033.
- 5. Canelón, SP et al. Int J Med Inform. 2020; j.ijmedinf.2020.104339

